

Artwork designed by Rickesha Burdett.

Rickesha is an artist and Noongar woman from the Menang region of WA and currently living in the Whadjuk country.

First Nations Respiratory Infection Molecular Point of Care Testing Program Report

Month of Issue: August 2023

Contact for more information: asharma@kirby.unsw.edu.au



August 2023

Table of Contents

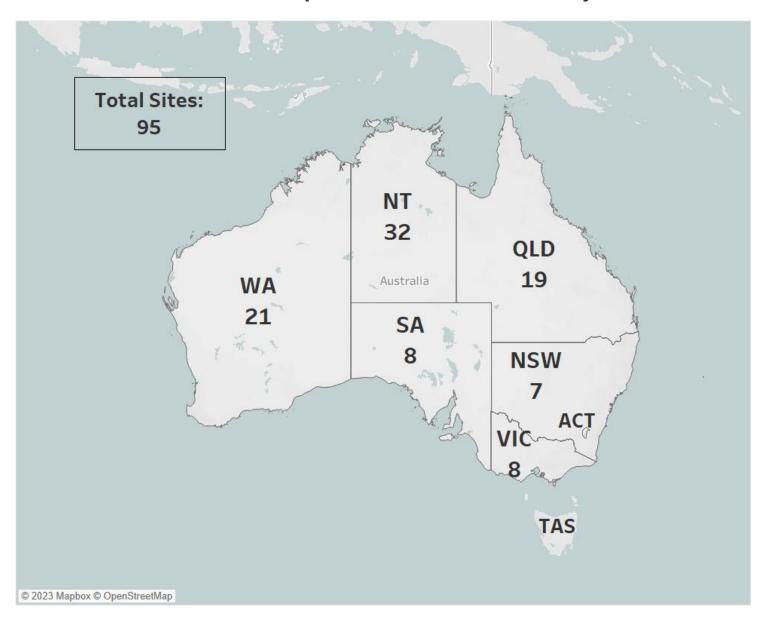
1.		Number of current operational services in each jurisdiction1
2.		Cumulative Respiratory POC patient tests over time2
3.		Weekly number of Respiratory POC patient tests by year3
4.		SARS-CoV-2 POC patient test positivity4
5.		Overview of Respiratory POC program for last six months5
	a.	Respiratory POC patient tests positivity by infection type5
	b.	Number of Respiratory POC patient tests per week by age group6
	C.	Number of Respiratory POC patient tests per week by jurisdiction
	d.	Proportion of Respiratory POC patient tests per week by ethnicity8
	e.	Proportion of Respiratory POC patient tests per week by gender9

Note: There will be a potential difference in numbers from previous months due to the change in week definition. A week is now defined as Monday to Sunday, previously Sunday to Saturday.



August 2023

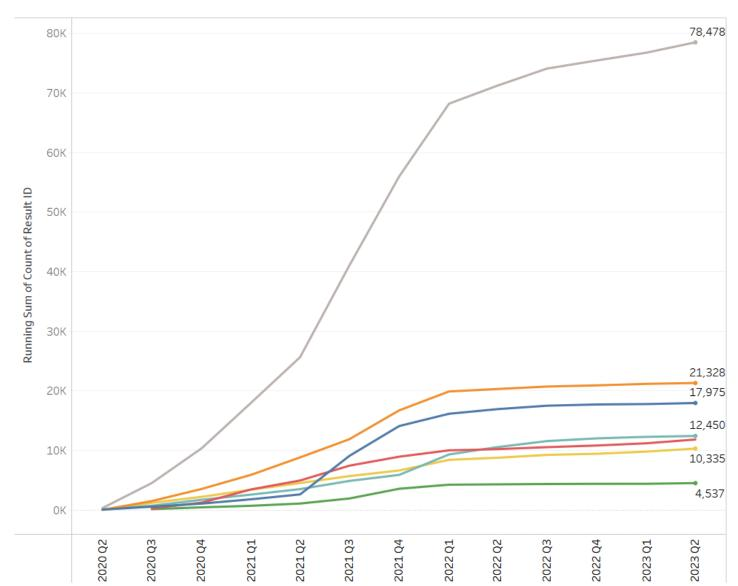
1. Number of current operational services in each jurisdiction





August 2023

2. Cumulative Respiratory POC patient tests over time



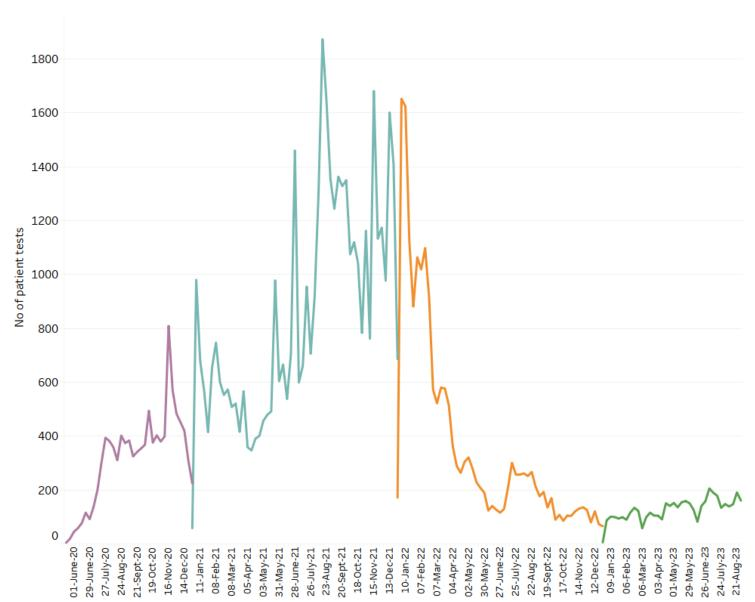
The above chart contains single-plex (SARS-CoV-2 only), 4-plex (SARS-CoV-2, FluA, FluB and RSV) and 4-plex plus patient tests. Program transitioned to using 4-plex test from July 2022 and is now currently transitioning to 4-plex plus.





August 2023

3. Weekly number of Respiratory POC patient tests by year



The above chart contains single-plex (SARS-CoV-2 only), 4-plex (SARS-CoV-2, FluA, FluB and RSV) and 4-plex plus patient tests. Program transitioned to using 4-plex test from July 2022 and is now currently transitioning to 4-plex plus.

Year of test date ■ 2020

2020

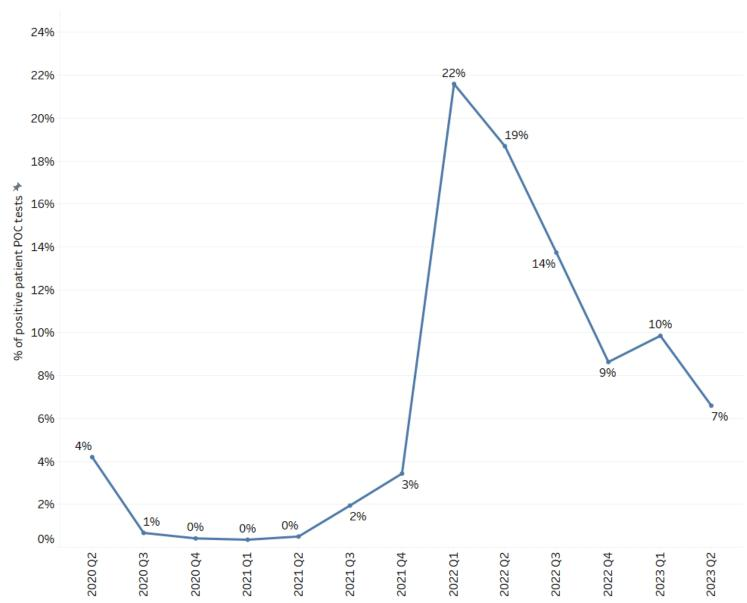
2022

2023



August 2023

4. SARS-CoV-2 POC patient test positivity



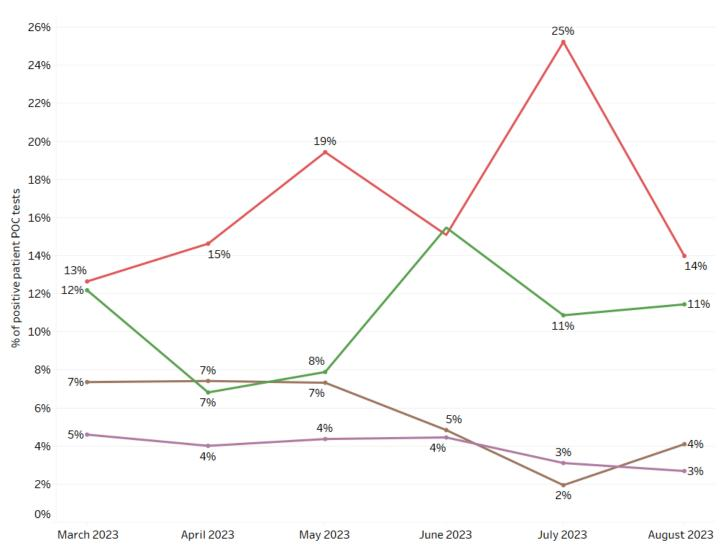
The above chart contains SARS-CoV-2 patient tests only.



August 2023

5. Overview of Respiratory POC program for last six months

a. Respiratory POC patient tests positivity by infection type



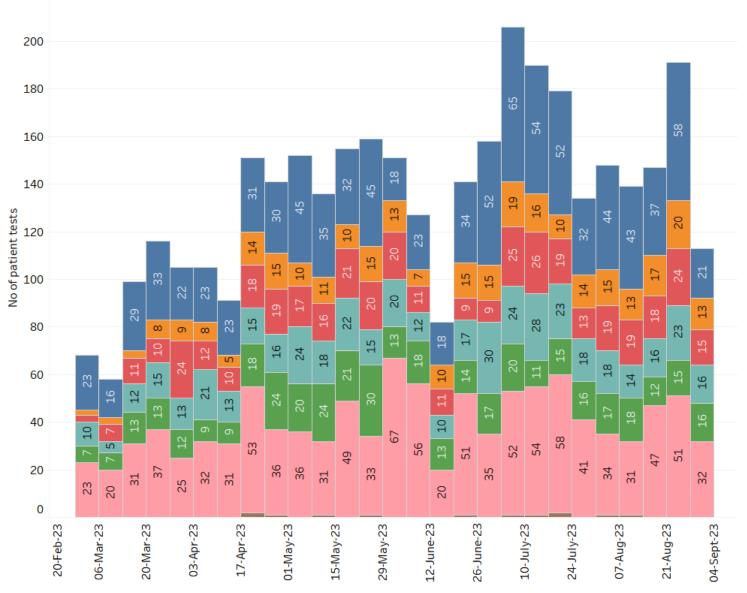
The above chart contains 4-plex (SARS-CoV-2, FluA, FluB and RSV) and 4-plex plus patient tests.

Respiratory Infection Type
Flu A
Flu B
RSV
SARS-CoV-2



August 2023

b. Number of Respiratory POC patient tests per week by age group



Age Group (in years)

■ 10-19 ■ 20-29 ■ 30-39 ■ 40-49

<10

50+

■ Not Reported

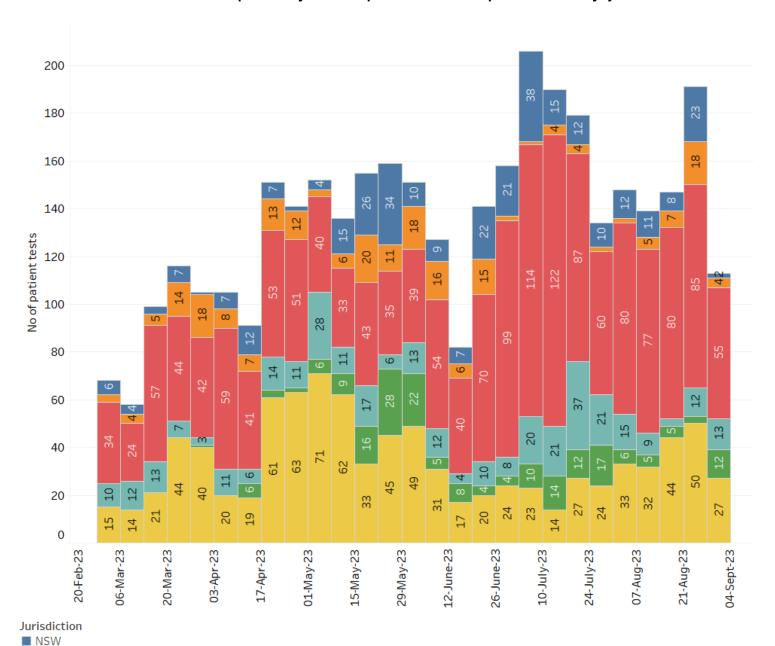


■ NT ■ QLD ■ SA ■ VIC ■ WA

First Nations Respiratory Infection Molecular Point of Care Testing Program Report

August 2023

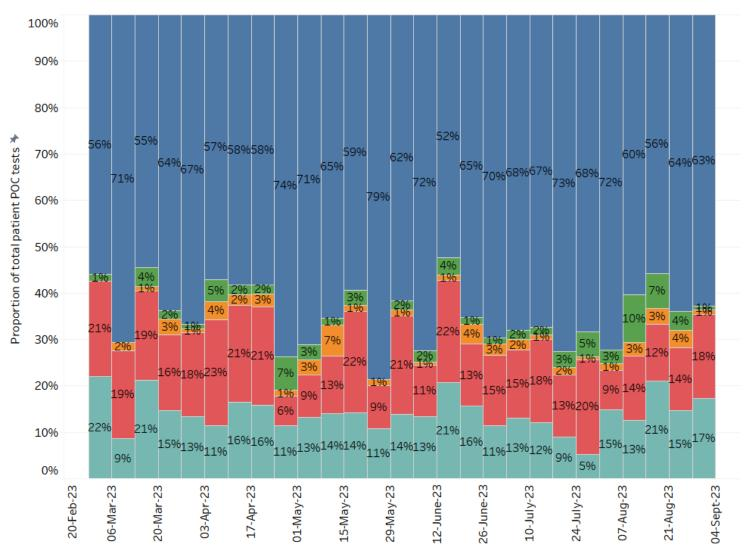
c. Number of Respiratory POC patient tests per week by jurisdiction





August 2023

d. Proportion of Respiratory POC patient tests per week by ethnicity



Ethnicity

Aboriginal

■ Torres Strait Islander

Aboriginal & Torres Strait Islander

■ Non-Indigenous

■ Not reported



August 2023

e. Proportion of Respiratory POC patient tests per week by gender

