

Artwork designed by Rickesha Burdett.

Rickesha is an artist and Noongar woman from the Menang region of WA and currently living in the Whadjuk country.

First Nations Respiratory Infection Molecular Point of Care Testing Program Report

Month of Issue: October 2023

October 2023

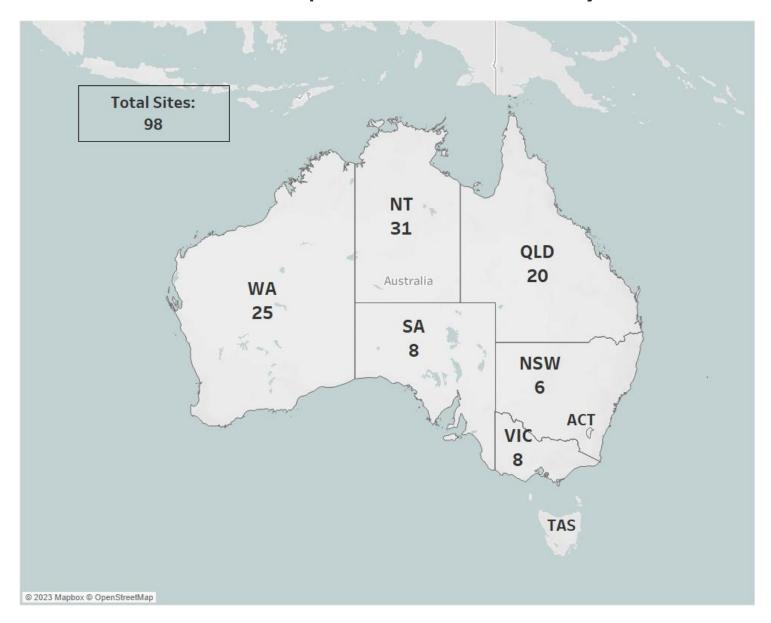
Table of Contents

1.		Number of current operational services in each jurisdiction1
2.		Cumulative Respiratory POC patient tests over time2
3.		Weekly number of Respiratory POC patient tests by year3
4.		SARS-CoV-2 POC patient test positivity4
5.		Overview of Respiratory POC program for last six months5
	a.	Respiratory POC patient tests positivity by infection type5
	b.	Number of Respiratory POC patient tests per week by age group6
	C.	Number of Respiratory POC patient tests per week by jurisdiction
	d.	Proportion of Respiratory POC patient tests per week by indigeneity8
	e.	Proportion of Respiratory POC patient tests per week by gender9



October 2023

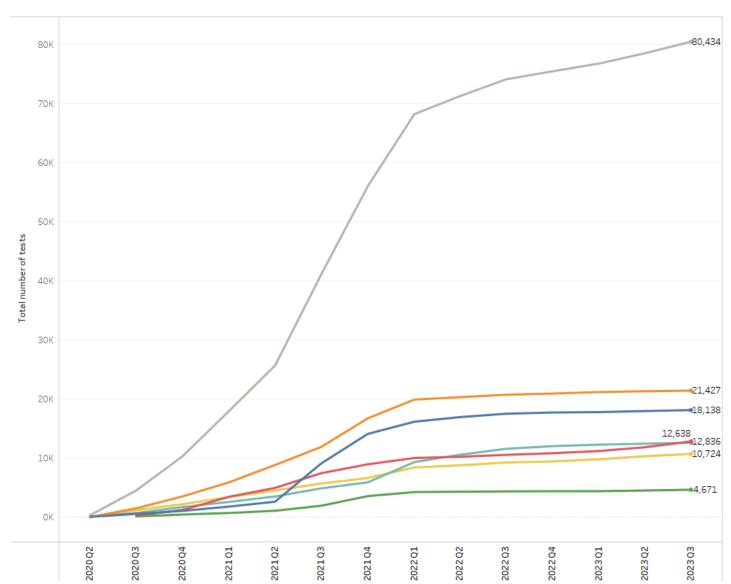
1. Number of current operational services in each jurisdiction



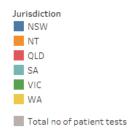


October 2023

2. Cumulative Respiratory POC patient tests over time



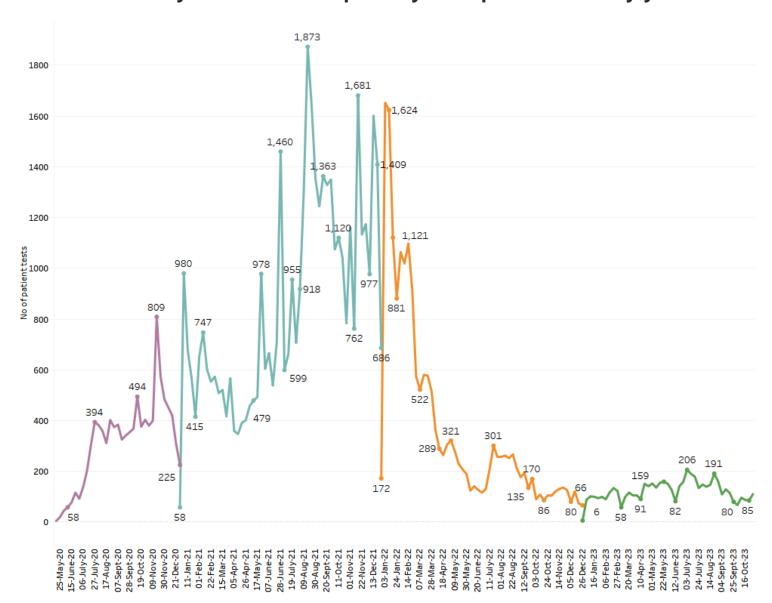
The above chart contains single-plex (SARS-CoV-2 only), 4-plex (SARS-CoV-2, FluA, FluB and RSV) and 4-plex plus patient tests. Program transitioned to using 4-plex test from July 2022 and is now currently transitioning to 4-plex plus.





October 2023

3. Weekly number of Respiratory POC patient tests by year



The above chart contains single-plex (SARS-CoV-2 only), 4-plex (SARS-CoV-2, FluA, FluB and RSV) and 4-plex plus patient tests. Program transitioned to using 4-plex test from July 2022 and is now currently transitioning to 4-plex plus.

Year of test date

2020

2021

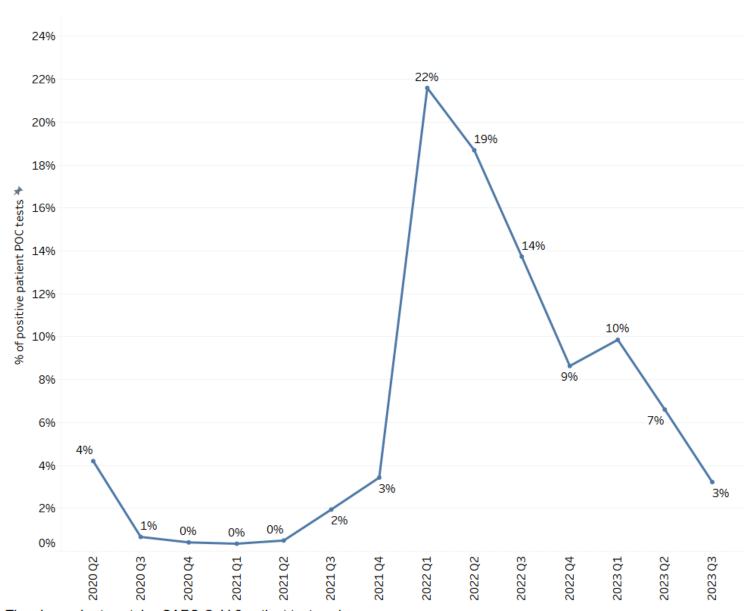
2022

2023



October 2023

4. SARS-CoV-2 POC patient test positivity



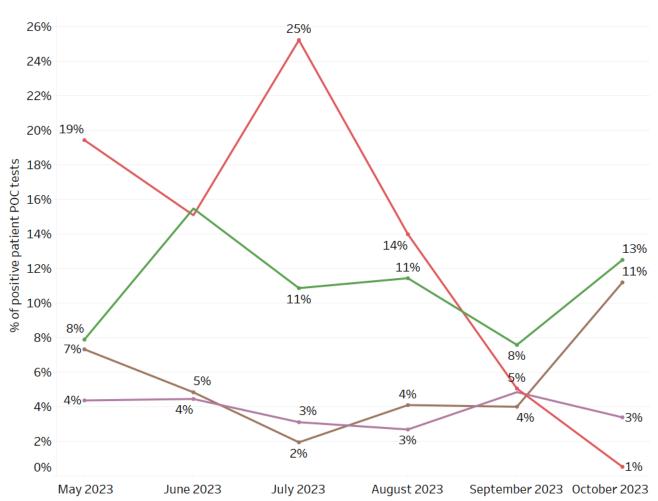
The above chart contains SARS-CoV-2 patient tests only.



October 2023

5. Overview of Respiratory POC program for last six months

a. Respiratory POC patient tests positivity by infection type



The above chart contains 4-plex (SARS-CoV-2, FluA, FluB and RSV) and 4-plex plus patient tests.

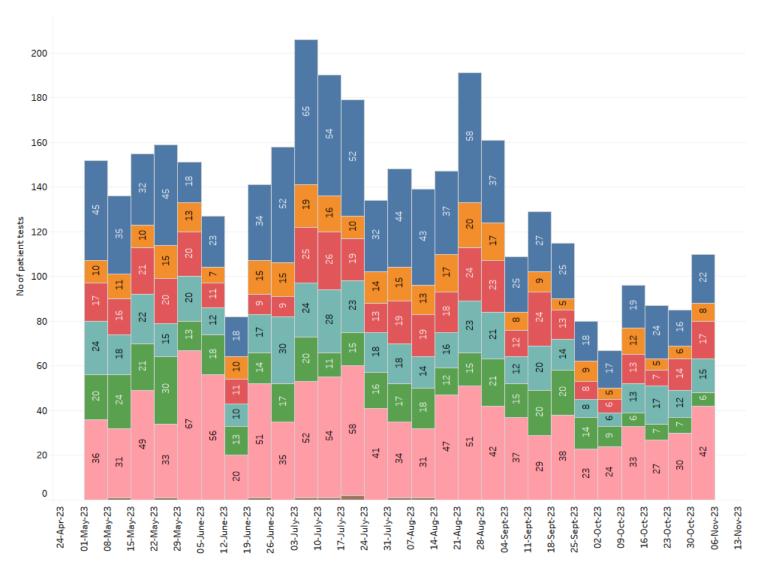
Respiratory Infection Type

- Flu A
- Flu B
- RSV
- SARS-CoV-2



October 2023

b. Number of Respiratory POC patient tests per week by age group

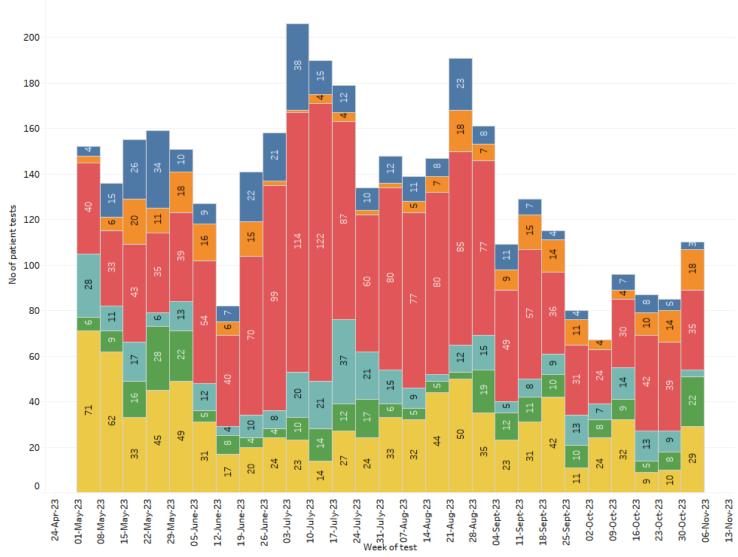







October 2023

c. Number of Respiratory POC patient tests per week by jurisdiction

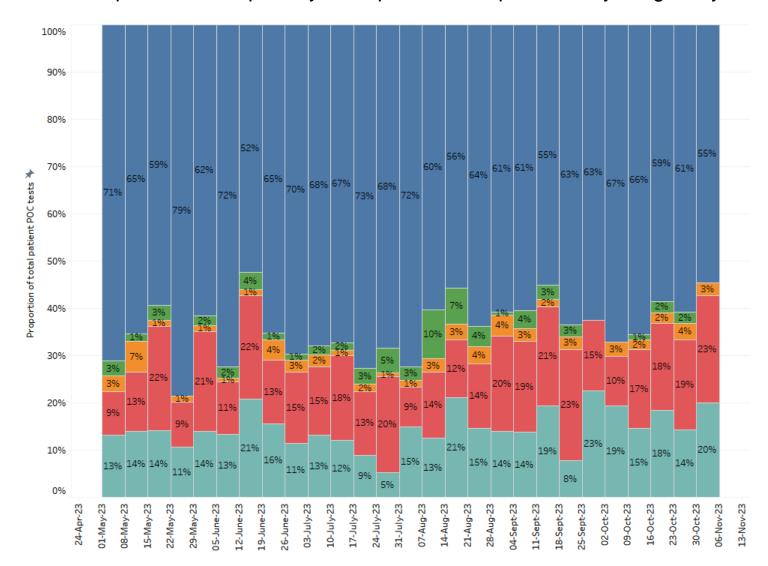






October 2023

d. Proportion of Respiratory POC patient tests per week by indigeneity





Not reported



October 2023

e. Proportion of Respiratory POC patient tests per week by gender

