

Artwork designed by Rickesha Burdett.

Rickesha is an artist and Noongar woman from the Menang region of WA and currently living in the Whadjuk country.

### First Nations Respiratory Infection Molecular Point of Care Testing Program Report

Month of Issue: January 2024

Contact for more information: asharma@kirby.unsw.edu.au

January 2024

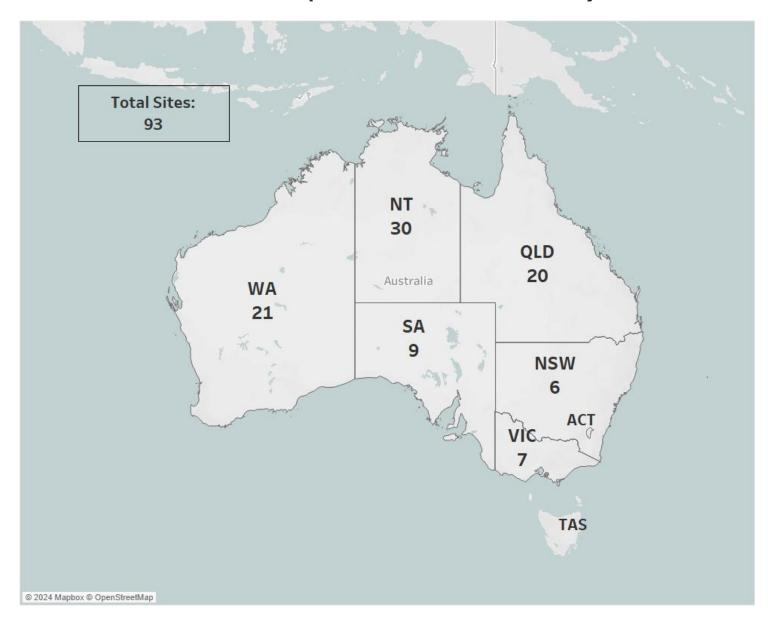
#### **Table of Contents**

1.		Number of current operational services in each jurisdiction	. 1
2.		Cumulative Respiratory POC patient tests over time	.2
3.		Weekly number of Respiratory POC patient tests by year	.3
4.		SARS-CoV-2 POC patient test positivity	.4
5.		Overview of Respiratory POC program for last six months	.5
	a.	Respiratory POC patient tests positivity by infection type	.5
	b.	Number of Respiratory POC patient tests per week by age group	. 6
	C.	Number of Respiratory POC patient tests per week by jurisdiction	.7
		Proportion of Respiratory POC patient tests per week by Aboriginal and Torres trait Islander status	.8
	e.	Proportion of Respiratory POC patient tests per week by gender	.9



January 2024

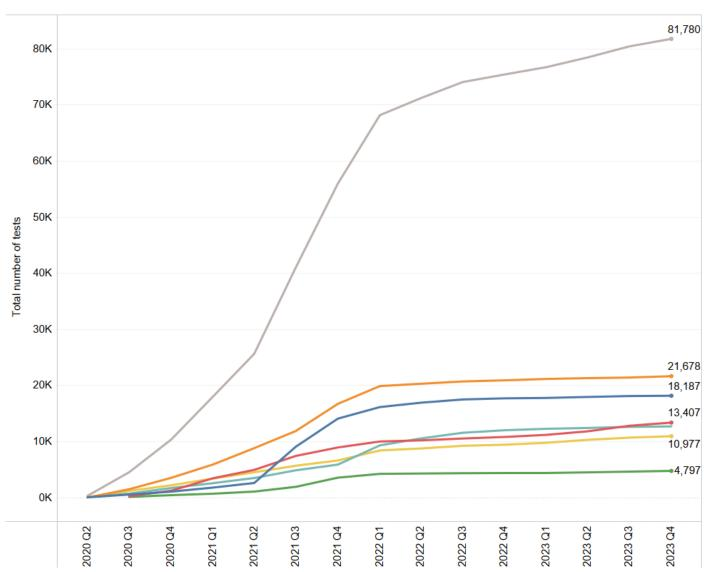
#### 1. Number of current operational services in each jurisdiction





January 2024

#### 2. Cumulative Respiratory POC patient tests over time



The above chart contains single-plex (SARS-CoV-2 only), 4-plex (SARS-CoV-2, FluA, FluB and RSV) and 4-plex plus patient tests. Program transitioned to using 4-plex test from July 2022 and is now currently transitioning to 4-plex plus.

Jurisdiction

NSW

NT

QLD

SA

VIC

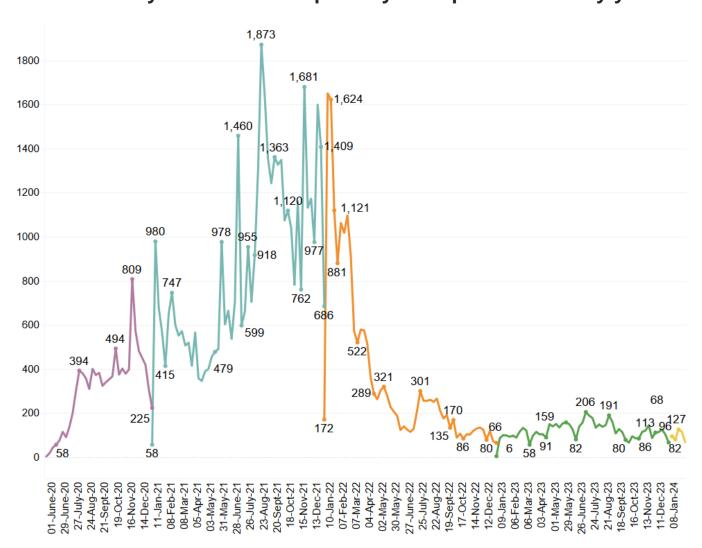
WA

Total no of patient tests



January 2024

#### 3. Weekly number of Respiratory POC patient tests by year



The above chart contains single-plex (SARS-CoV-2 only), 4-plex (SARS-CoV-2, FluA, FluB and RSV) and 4-plex plus patient tests. Program transitioned to using 4-plex test from July 2022 and is now currently transitioning to 4-plex plus.

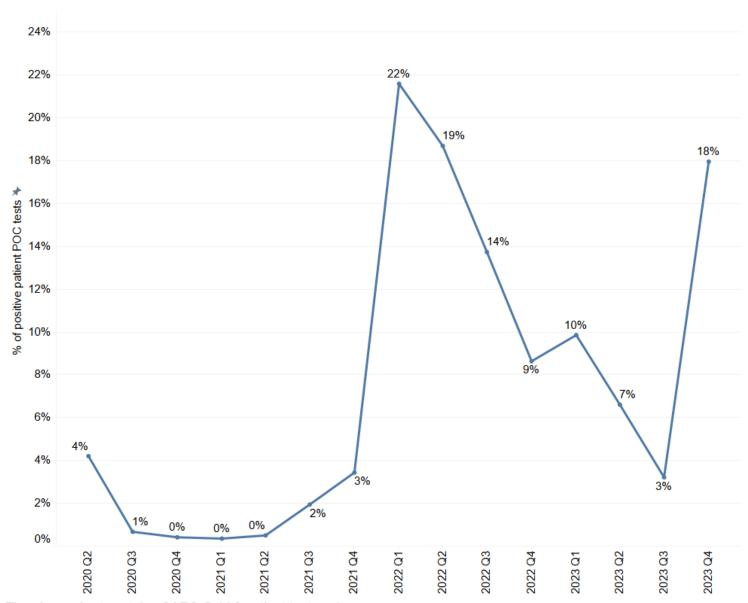
Year of test date
2020
2021
2022
2023

2024



January 2024

#### 4. SARS-CoV-2 POC patient test positivity



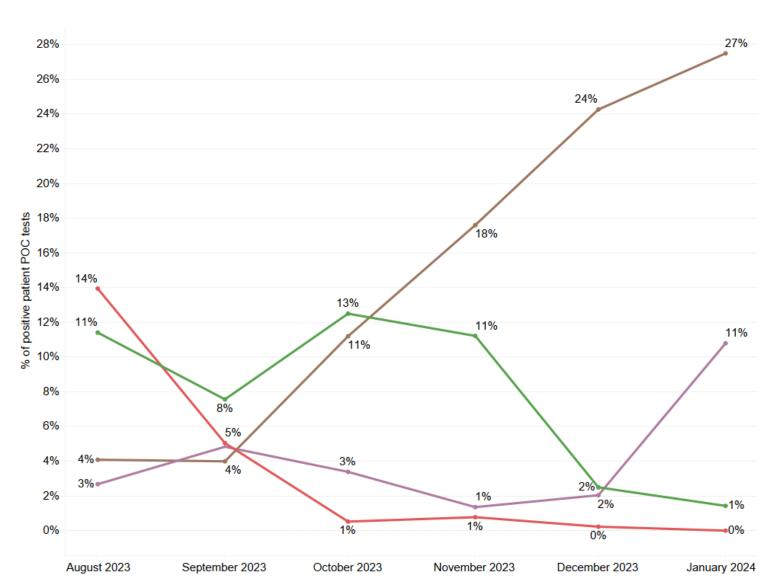
The above chart contains SARS-CoV-2 patient tests only.



January 2024

#### 5. Overview of Respiratory POC program for last six months

a. Respiratory POC patient tests positivity by infection type



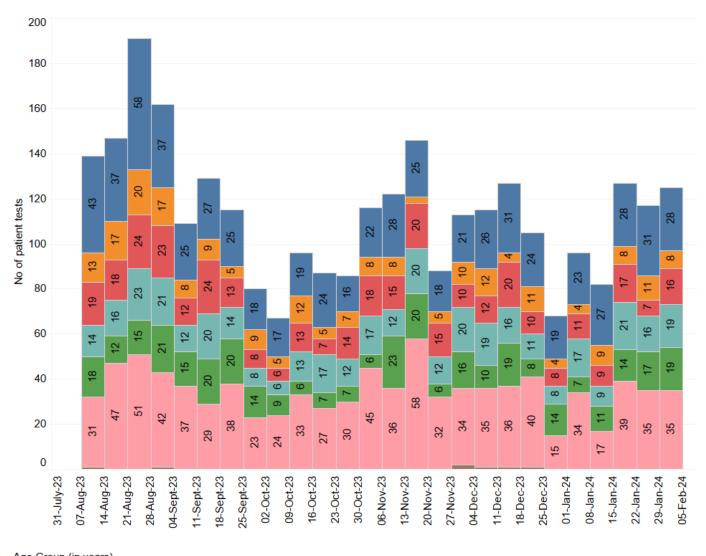
The above chart contains 4-plex (SARS-CoV-2, FluA, FluB and RSV) and 4-plex plus patient tests.

Respiratory Infection Type
Flu A
Flu B
RSV
SARS-CoV-2



January 2024

#### b. Number of Respiratory POC patient tests per week by age group



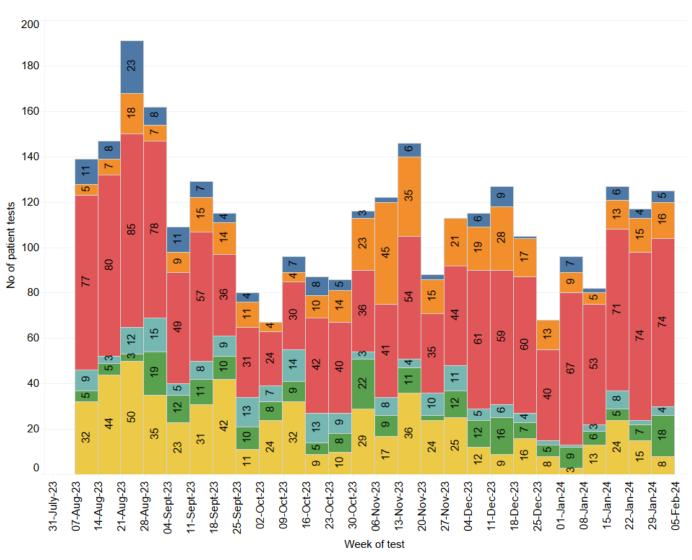


■ Not Reported



January 2024

#### c. Number of Respiratory POC patient tests per week by jurisdiction

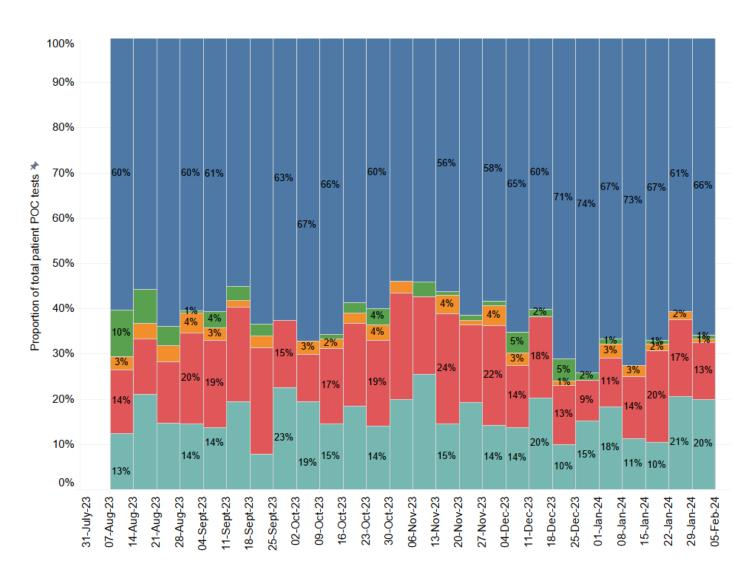






January 2024

## d. Proportion of Respiratory POC patient tests per week by Aboriginal and Torres Strait Islander status



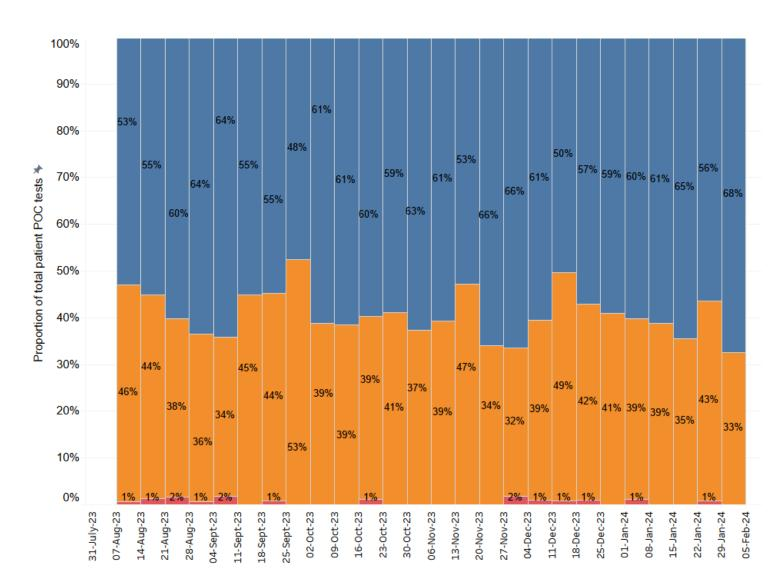
Aboriginal & Torres Strait Islander status

- Aboriginal
- Torres Strait Islander
- Aboriginal & Torres Strait Islander
- Non-Indigenous
- Not reported



January 2024

#### e. Proportion of Respiratory POC patient tests per week by gender



Gender
Female
Male
Not Specified