

Artwork designed by Rickesha Burdett.

Rickesha is an artist and Noongar woman from the Menang region of WA and currently living in the Whadjuk country.

First Nations Respiratory Infection Molecular Point of Care Testing Program Report

Month of Issue: February 2024

February 2024

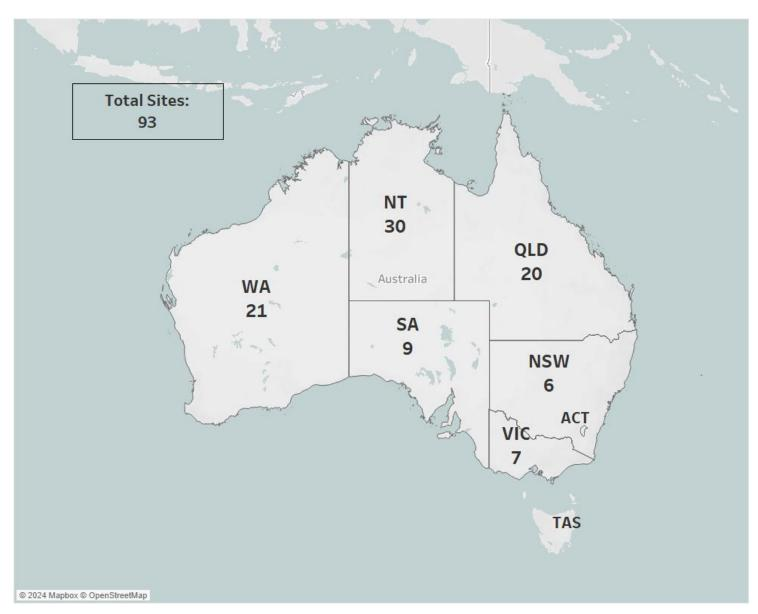
Table of Contents

1.		Number of current operational services in each jurisdiction	. 1
2.		Cumulative Respiratory POC patient tests over time	.2
3.		Weekly number of Respiratory POC patient tests by year	.3
4.		SARS-CoV-2 POC patient test positivity	.4
5.		Overview of Respiratory POC program for last six months	.5
	a.	Respiratory POC patient tests positivity by infection type	.5
	b.	Number of Respiratory POC patient tests per week by age group	. 6
	C.	Number of Respiratory POC patient tests per week by jurisdiction	.7
		Proportion of Respiratory POC patient tests per week by Aboriginal and Torres trait Islander status	.8
	e.	Proportion of Respiratory POC patient tests per week by gender	.9



February 2024

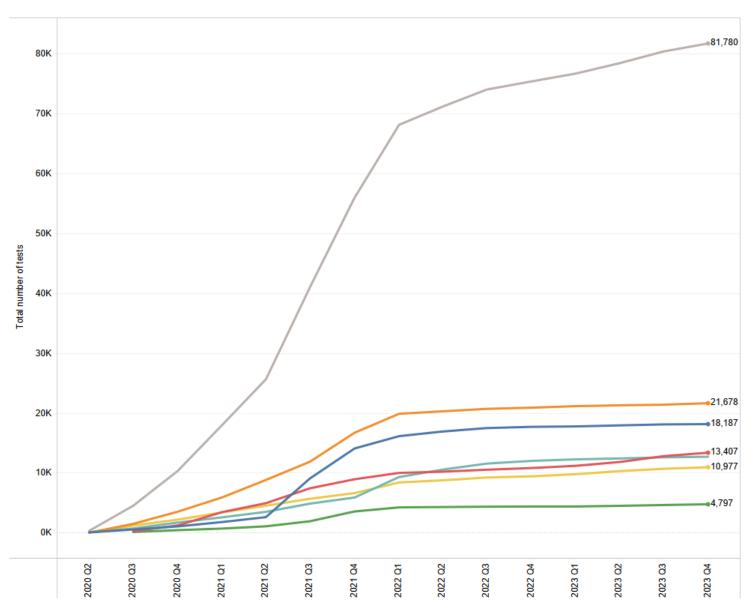
1. Number of current operational services in each jurisdiction



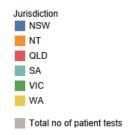


February 2024

2. Cumulative Respiratory POC patient tests over time



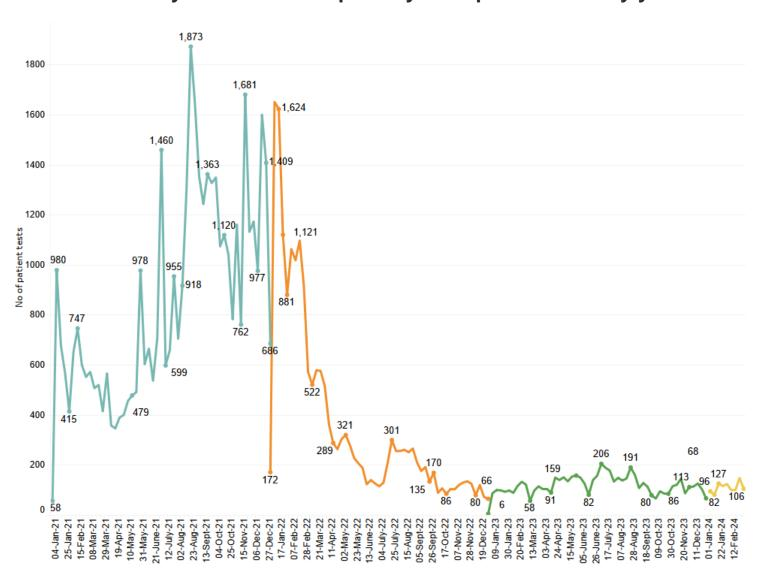
The above chart contains single-plex (SARS-CoV-2 only), 4-plex (SARS-CoV-2, FluA, FluB and RSV) and 4-plex plus patient tests. Program transitioned to using 4-plex test from July 2022 and is now currently transitioning to 4-plex plus.





February 2024

3. Weekly number of Respiratory POC patient tests by year



The above chart contains single-plex (SARS-CoV-2 only), 4-plex (SARS-CoV-2, FluA, FluB and RSV) and 4-plex plus patient tests. Program transitioned to using 4-plex test from July 2022 and is now currently transitioning to 4-plex plus.

Year of test date 2021

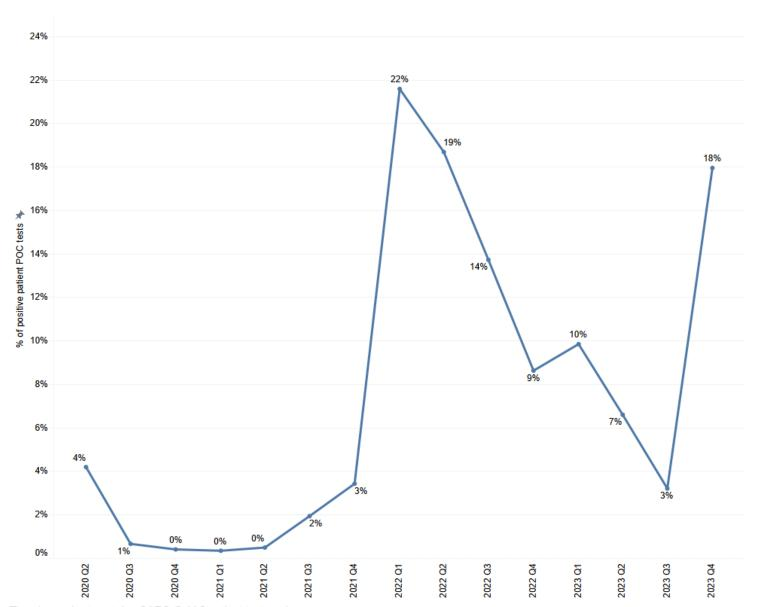
2022

2024



February 2024

4. SARS-CoV-2 POC patient test positivity



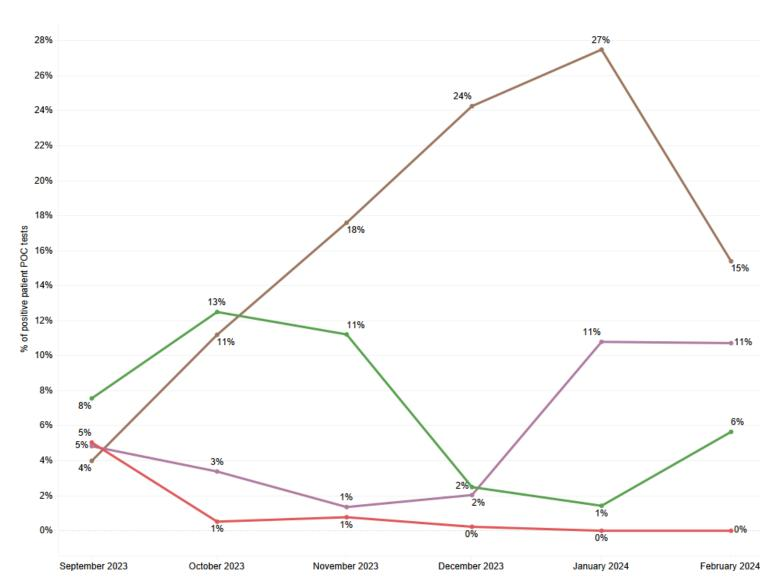
The above chart contains SARS-CoV-2 patient tests only.



February 2024

5. Overview of Respiratory POC program for last six months

a. Respiratory POC patient tests positivity by infection type



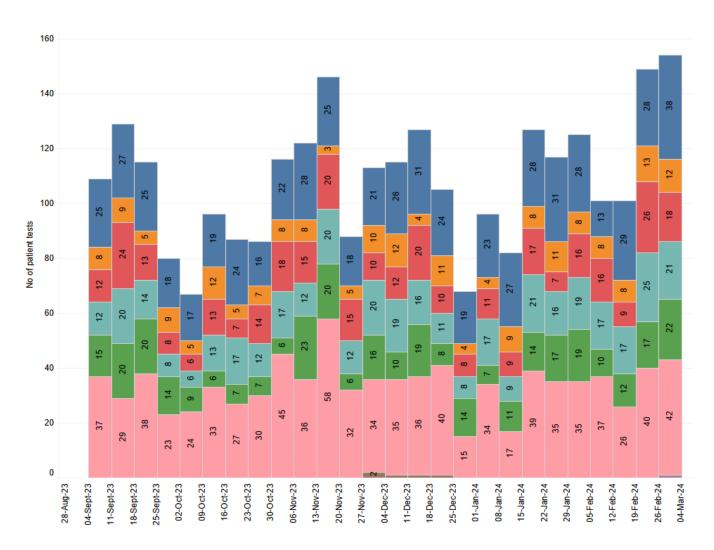
The above chart contains 4-plex (SARS-CoV-2, FluA, FluB and RSV) and 4-plex plus patient tests.


Respiratory Infection Type
Flu A
Flu B
RSV
SARS-CoV-2



February 2024

b. Number of Respiratory POC patient tests per week by age group





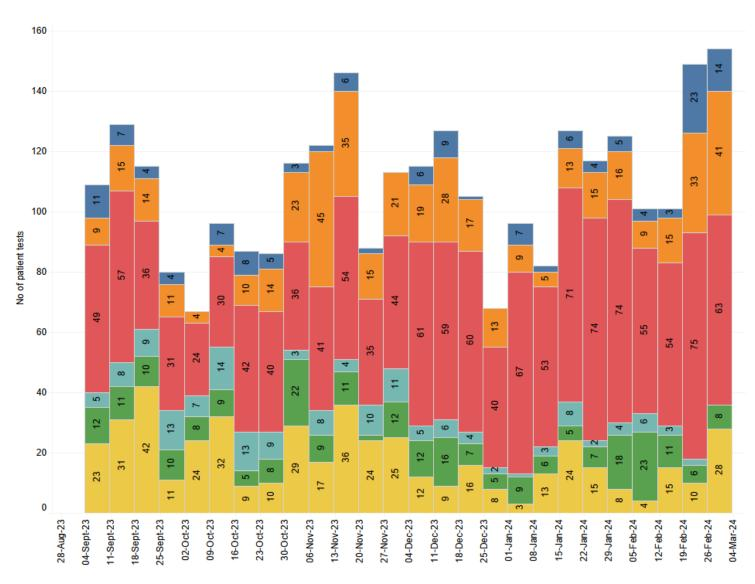


Jurisdiction
NSW
NT
QLD
SA
VIC
WA

First Nations Respiratory Infection Molecular Point of Care Testing Program Report

February 2024

c. Number of Respiratory POC patient tests per week by jurisdiction

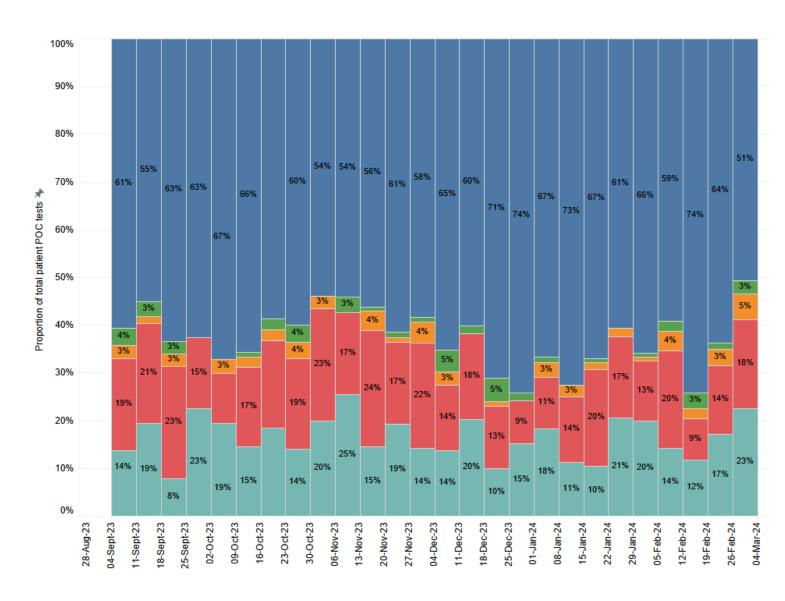


Week of test



February 2024

d. Proportion of Respiratory POC patient tests per week by Aboriginal and Torres Strait Islander status







February 2024

e. Proportion of Respiratory POC patient tests per week by gender

