

Artwork designed by Rickesha Burdett.

Rickesha is an artist and Noongar woman from the Menang region of WA and currently living in the Whadjuk country.

## First Nations Respiratory Infection Molecular Point of Care Testing Program Report

Month of Issue: June 2024

Contact for more information: asharma@kirby.unsw.edu.au

**June 2024** 

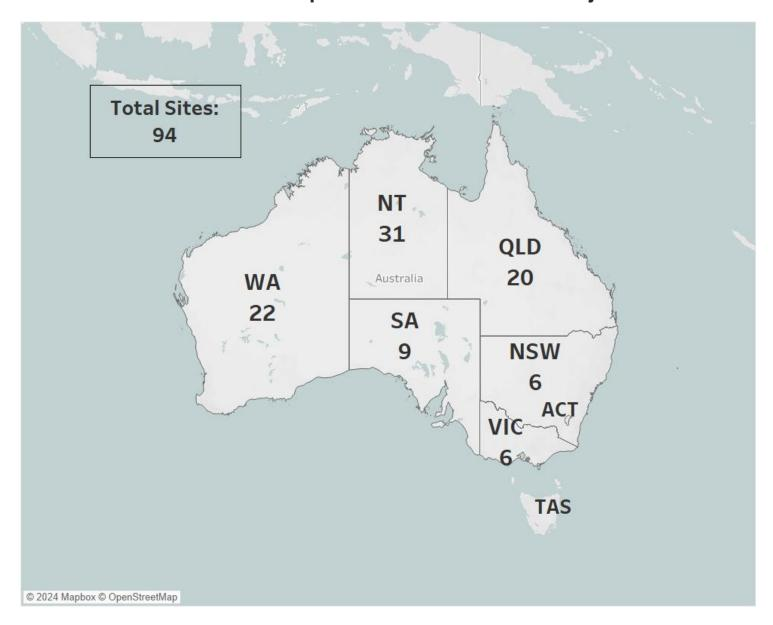
### **Table of Contents**

1.		Number of current operational services in each jurisdiction	1
2.		Cumulative Respiratory POC patient tests over time	2
3.		Weekly number of Respiratory POC patient tests by year	3
4.		SARS-CoV-2 POC patient test positivity	4
5.		Overview of Respiratory POC program for last six months	5
	a.	Respiratory POC patient tests positivity by infection type	5
	b.	Number of Respiratory POC patient tests per week by age group	6
	C.	Number of Respiratory POC patient tests per week by jurisdiction	7
		Proportion of Respiratory POC patient tests per week by Aboriginal and Torres rait Islander status	8
	e.	Proportion of Respiratory POC patient tests per week by gender	9



June 2024

#### 1. Number of current operational services in each jurisdiction



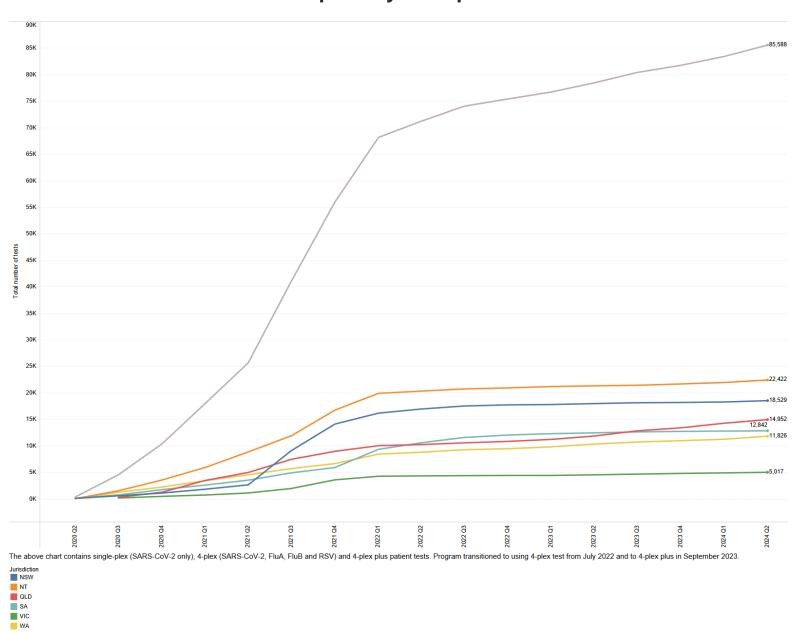


Total no of patient tests

#### First Nations Respiratory Infection Molecular Point of Care Testing Program Report

June 2024

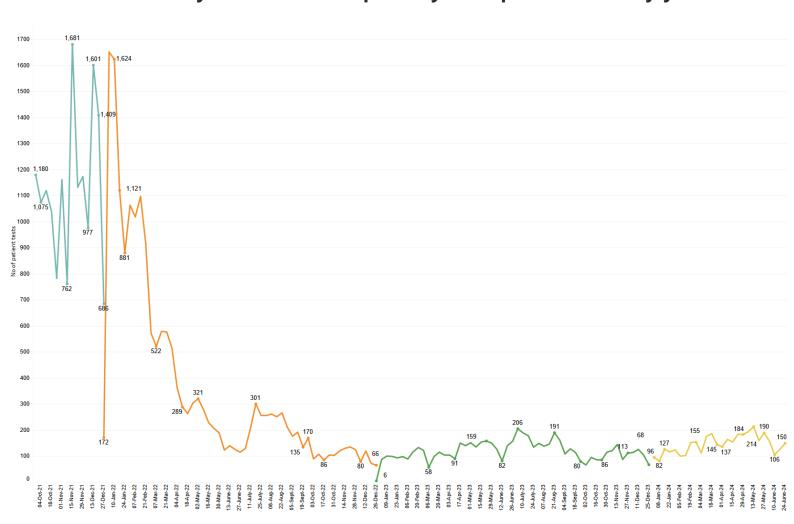
#### 2. Cumulative Respiratory POC patient tests over time





June 2024

#### Weekly number of Respiratory POC patient tests by year 3.

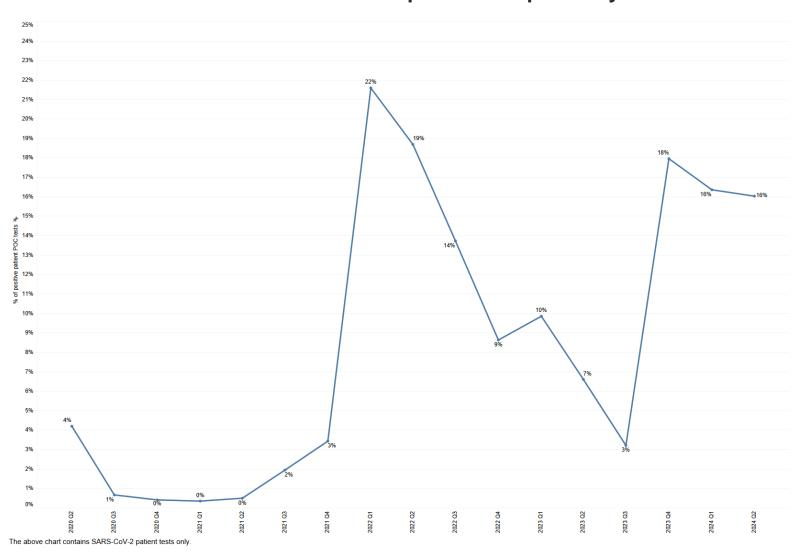


2022 2023 2024



June 2024

#### 4. SARS-CoV-2 POC patient test positivity

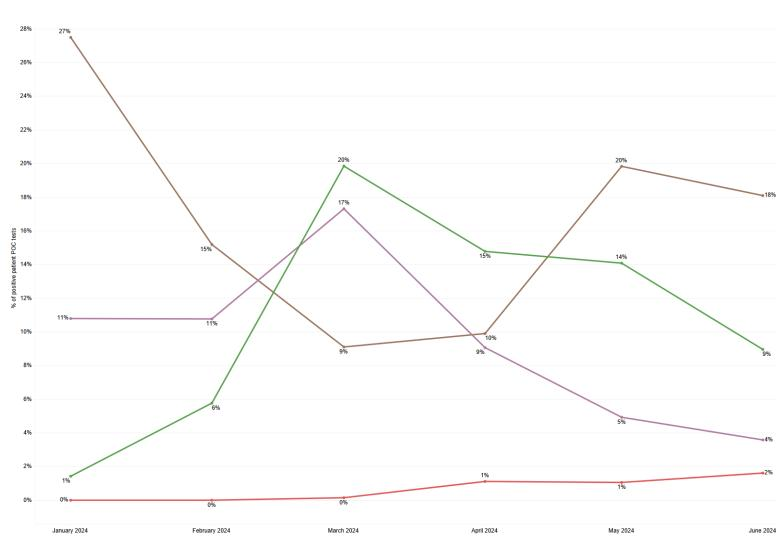




June 2024

#### 5. Overview of Respiratory POC program for last six months

a. Respiratory POC patient tests positivity by infection type



The above chart contains 4-plex (SARS-CoV-2, FluA, FluB and RSV) and 4-plex plus patient tests.

Respiratory Infection Type

Flu A Flu B RSV

RSV
SARS-CoV-2

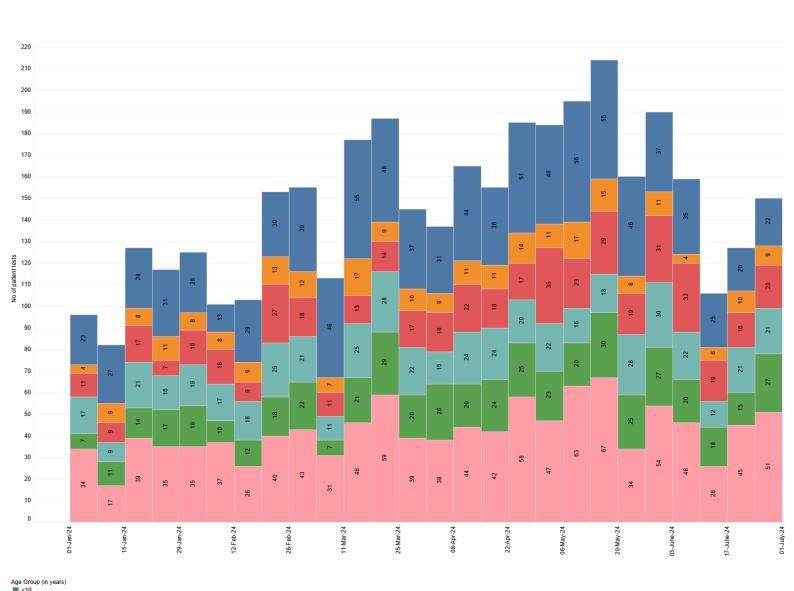


10-19 20-29 30-39 40-49 50+

#### First Nations Respiratory Infection Molecular Point of Care Testing Program Report

June 2024

#### b. Number of Respiratory POC patient tests per week by age group

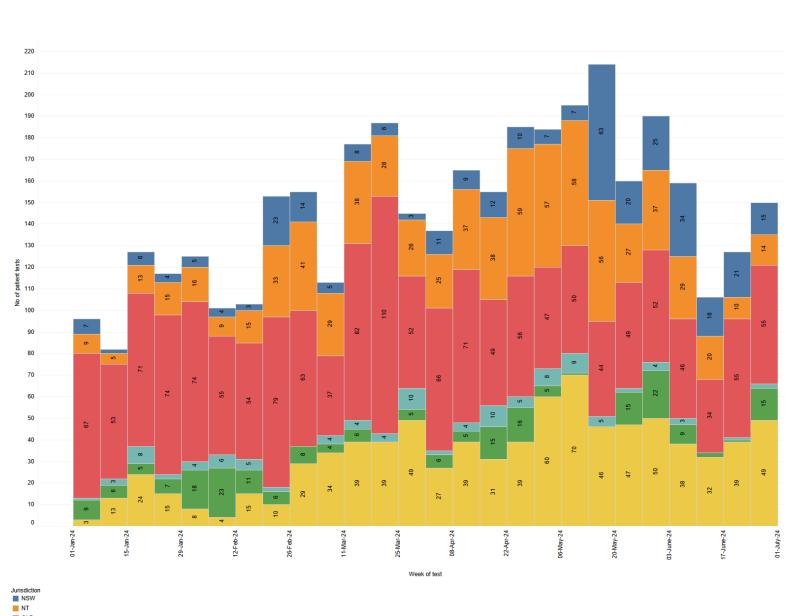






June 2024

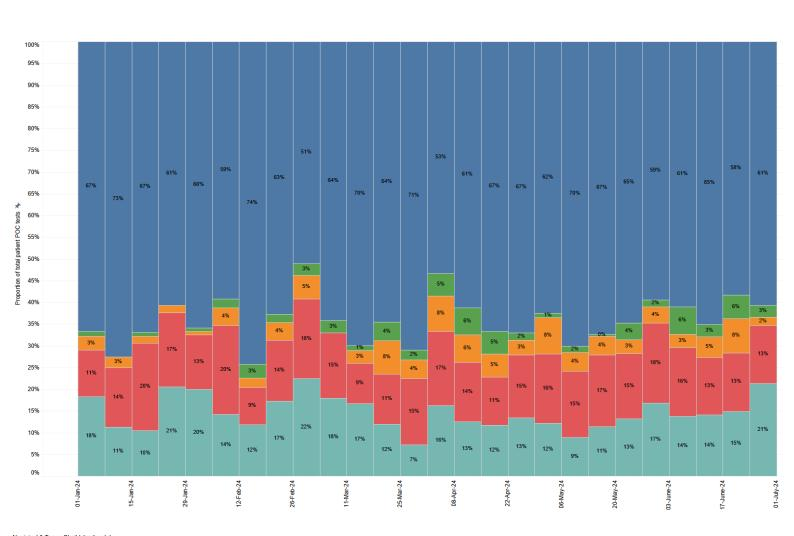
#### c. Number of Respiratory POC patient tests per week by jurisdiction





June 2024

# d. Proportion of Respiratory POC patient tests per week by Aboriginal and Torres Strait Islander status



Aboriginal & Torres Strait Islander status

Aboriginal

Torres Strait Islander

Aboriginal & Torres Strait Islander

Non-Indigenous
Not reported



**June 2024** 

#### e. Proportion of Respiratory POC patient tests per week by gender

