

Artwork designed by Rickesha Burdett.

Rickesha is an artist and Noongar woman from the Menang region of WA and currently living in the Whadjuk country.

# First Nations Respiratory Infection Molecular Point of Care Testing Program Report

Month of Issue: August 2024

Contact for more information: asharma@kirby.unsw.edu.au

August 2024

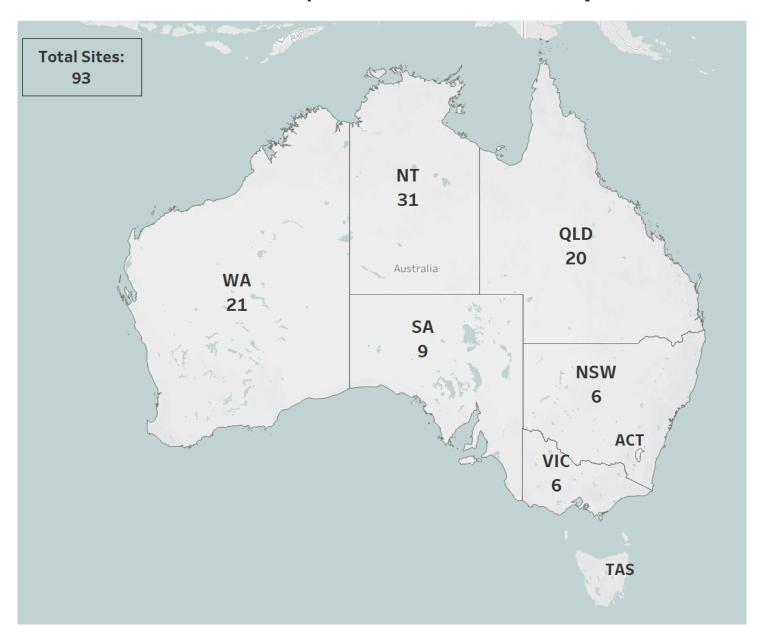
### **Table of Contents**

1.		Number of current operational services in each jurisdiction	.1
2.		Cumulative Respiratory POC patient tests over time	.2
3.		Weekly number of Respiratory POC patient tests by year	.3
4.		SARS-CoV-2 POC patient test positivity	.4
5.		Overview of Respiratory POC program for last six months	.5
	a.	Respiratory POC patient tests positivity by infection type	.5
	b.	Number of Respiratory POC patient tests per week by age group	.6
	C.	Number of Respiratory POC patient tests per week by jurisdiction	.7
		Proportion of Respiratory POC patient tests per week by Aboriginal and Torres trait Islander status	.8
	e.	Proportion of Respiratory POC patient tests per week by gender	.9



August 2024

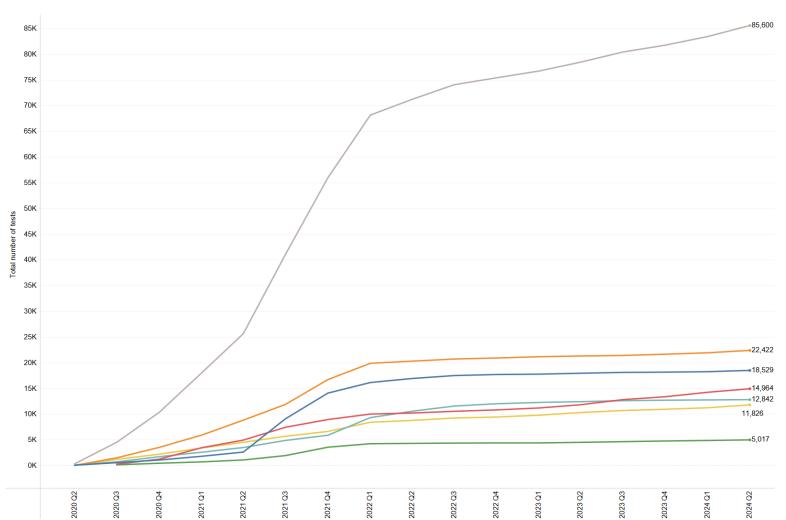
#### 1. Number of current operational services in each jurisdiction





August 2024

#### 2. Cumulative Respiratory POC patient tests over time



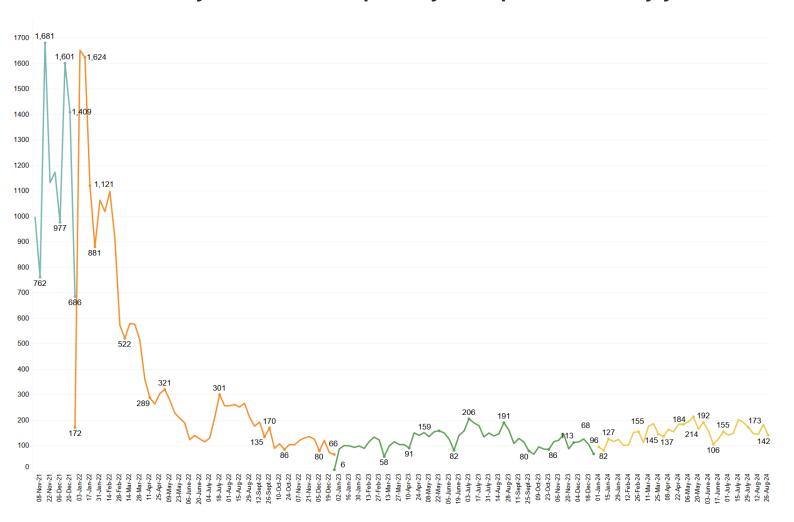
The above chart contains single-plex (SARS-CoV-2 only), 4-plex (SARS-CoV-2, FluA, FluB and RSV) and 4-plex plus patient tests. Program transitioned to using 4-plex test from July 2022 and to 4-plex plus in September 2023.

Jurisdiction
NSW
NT
QLD
SA
VIC



August 2024

#### 3. Weekly number of Respiratory POC patient tests by year



The above chart contains single-plex (SARS-CoV-2 only), 4-plex (SARS-CoV-2, FluA, FluB and RSV) and 4-plex plus patient tests. Program transitioned to using 4-plex test from July 2022 and to 4-plex plus in September 2023.

Year of test date

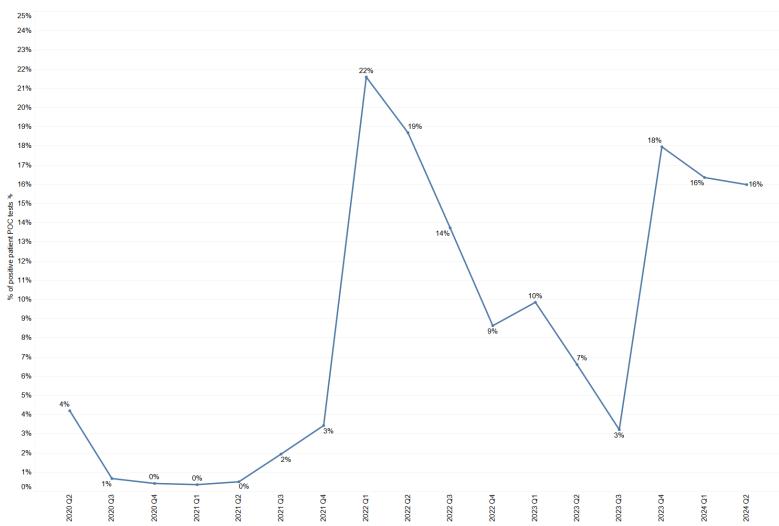
2021

2023



August 2024

#### 4. SARS-CoV-2 POC patient test positivity

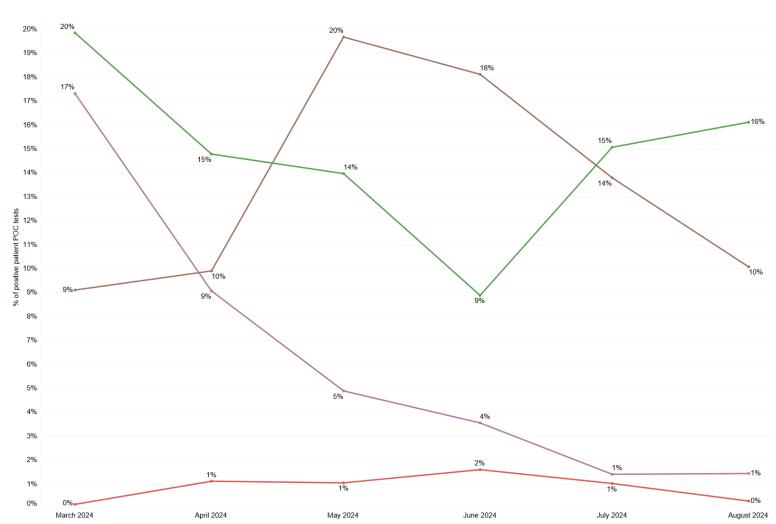




August 2024

#### 5. Overview of Respiratory POC program for last six months

a. Respiratory POC patient tests positivity by infection type



The above chart contains 4-plex (SARS-CoV-2, FluA, FluB and RSV) and 4-plex plus patient tests.

Respiratory Infection Type
Flu A
Flu B
RSV
SARS-CoV-2

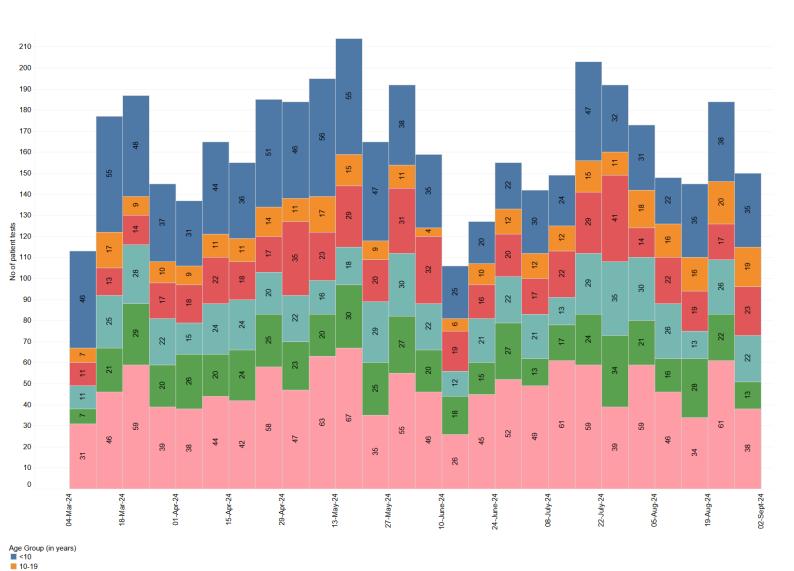


20-29 30-39 40-49

#### First Nations Respiratory Infection Molecular Point of Care Testing Program Report

August 2024

#### b. Number of Respiratory POC patient tests per week by age group



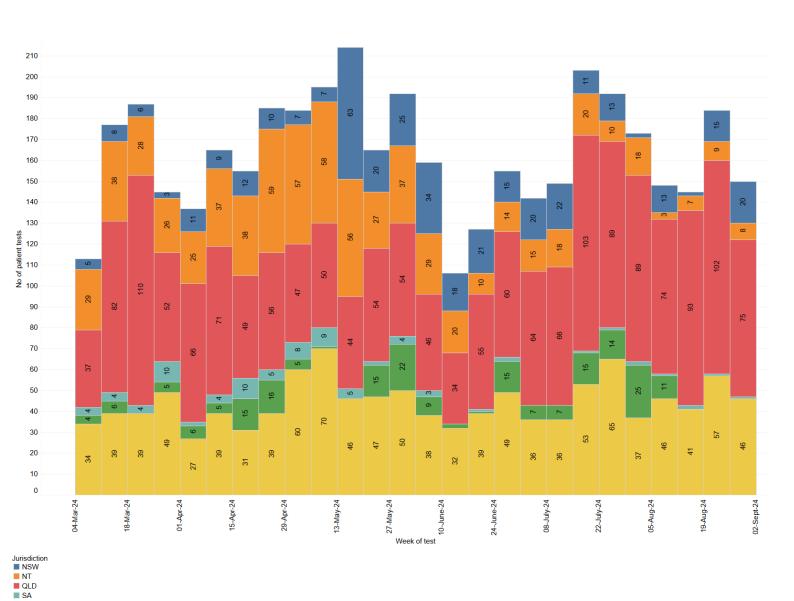


■ VIC ■ WA

#### First Nations Respiratory Infection Molecular Point of Care Testing Program Report

August 2024

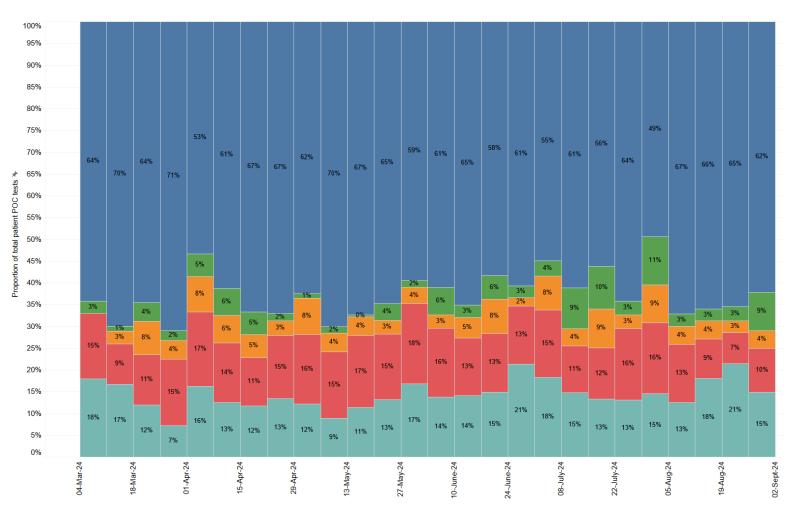
#### c. Number of Respiratory POC patient tests per week by jurisdiction





August 2024

## d. Proportion of Respiratory POC patient tests per week by Aboriginal and Torres Strait Islander status



Aboriginal & Torres Strait Islander status

Aboriginal

■ Torres Strait Islander

Aboriginal & Torres Strait Islander

Non-Indigenous
Not reported



August 2024

#### e. Proportion of Respiratory POC patient tests per week by gender

